


FURNITURE SYSTEMS BROCHURE

2021

Energy Desk System



Balance Desk System





Energy Corner Workstation (120 degree / 1 Person)

- H710mm
- W700mm / W800mm
- L1200 x 1200, L1350 x 1350mm
- Integrated cable trays



Energy Corner Workstation (90 degree / 1 Person)

- H710mm
- W700mm / W800mm
- L1200, L1500, L1800, L2000mm
- Integrated cable trays



Energy Fixed Height Desk Pod (Inline / 2 Person)

- H710mm
- W600mm / W700mm / W800mm L1200, L1500, L1800, L2000mm
- - Integrated cable trays



Energy Fixed Height Desk Pod (Inline / 3 Person)

- H710mm
- W600mm / W700mm / W800mm
- L1200, L1500, L1800, L2000mm
- Integrated cable trays



Balance Desk Pod (120 degree / 3 Person)

- H720mm
- W700mm / W800mm
- L1200 x 1200, L1350 x 1350mm
- Integrated cable trays



Balance Corner Workstation (90 degree / 1 Person)

- H720mm
- W700mm / W800mm
- L1500, L1800, L2000mm
- Integrated cable trays



Balance Desk Pod (90 degree / 4 Person)

- H720mm
- W700mm / W800mm
- L1500, L1800, L2000mm • Integrated cable trays
- **Balance Desk Pod** (Back to back / 2 Person)
 - H720mm
 - W700mm / W800mm
- L1200, L1500, L1800, L2000mm
- Integrated cable trays



Energy Fixed Height Desk Pod (Inline / 4 Person)

- W600mm / W700mm / W800mm
- L1200, L1500, L1800, L2000mm
- Integrated cable trays



Energy Fixed Height Straight Desk (1 Person)

- W600mm / W700mm / W800mm
- L1200, L1500, L1800, L2000mm
- Integrated cable trays



System 25 Centre Screen (Bottom mount)

- H480mm above desk
- White/Black Aluminium edging
 L1200, L1500, L1800, L2000mm



System 25 Privacy Screen (Side

- H600mm, H800mm, H1200mm White/Black Aluminium edging
- L1200, L1500, L1800, L2000mm



Balance Desk Pod (Back to back / 4 Person)

- H720mm
- W700mm / W800mm
- L1200, L1500, L1800, L2000mm
- Integrated cable trays



Balance Fixed Height Desk (straight / 1 Person)

- H720mm
- W700mm / W800mm L1200, L1500, L1800, L2000mm
- Integrated cable trays



Buzz Centre Screen (Bottom mount)

- H480mm above screen
- Fabric edging
 L1200, L1500, L1800, L2000mm



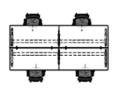
(Clamp on)

- H350mm above screen
- Fabric edging
- L650, L750mm

Layout Options







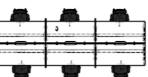

















Layout Options







Summit II Desk System





Summit II Electric Desk

- H615-1255mm
- W700, W800mm
- L1200, L1500, L1600, L1800, L2000mm

Summit II Fixed Height Back to

• L1200, L1500, L1600, L1800mm

Back 2 Pod

• H720mm

• 140kg per desk

Black/White Frame

Black/White Frame



Summit II Electric Back to Back

- 140kg per desk
- H615-1255mm
- W700, W800mm
- L1200, L1500, L1600, L1800, L2000mm
- Black/White Frame



Summit II Electric Corner Desk

- H615-1255mm
- W700, W800mm • L1500, L1600, L1800, L2000mm
- Black/White Frame

Summit II Fixed Height Desk

- H720mm



Summit II Fixed Height Back to Back 4 Pod

- 140kg per desk
- H720mm
- L1200, L1500, L1600, L1800mm
- Black/White Frame



Summit II Fixed Height Inline 2

- 140kg per desk

- W800mm
- L1200, L1500, L1600, L1800mm Black/White Frame



Summit II Fixed Height Inline 3

- 140kg per desk
- W800mm
- L1200, L1500, L1600, L1800mm
- Black/White Frame



Summit II Fixed Height Back to Back 6 Pod

- 140kg per desk
- H720mm
- L1200, L1500, L1600, L1800mm



Summit II Fixed Height Inline 4

- 140kg per desk
- W800mm
- L1200, L1500, L1600, L1800mm
- Black/White Frame

W800mm • L1500, L1800mm • Black/White/Silver Frame

Summit II Fixed Height Back to

Back 8 Pod • 140kg per desk

- H720mm
- L1200, L1500, L1600, L1800mm
- Black/White Frame



Summit II Fixed Height Corner

- 210kg
- W800mm L1800, L2000mm
- Black/White Frame

Summit II Executive




Features / Options

- Option Melteca or Veneer for desk and Storage
- Push to open doors and drawers on storage unit
- Desk integrated into cabinet Shaped desktop for meetings and collaboration
- Modesty panel 1500 x 350mm
- Standard Desk L2000 x W900 / 700mm • Standard Storage H560 x L1200 x W460mm




Duo II Desk System





Shot Table System












Oslo Range





Oslo Bar Leaner

- Tasmanian Ash Solid Wood Base
- H1050mm W900, W1000mm
- L1800, L2000, L2400mm



Oslo Round Leaner

- Tasmanian Ash Solid Wood Base
- H1050mm
- D1200mm



Oslo Round Coffee Table

- Tasmanian Ash Solid Wood Base
- H450mm
- D600, D800mm



Oslo Rectangle Coffee Table

- Tasmanian Ash Solid Wood Base
- H450mm
- W600, W800mm
- L600, L800, L1200mm



Oslo Round Meeting Table

- H720mm
- D900, D1200mm



Oslo Rectangle Meeting Table

- W750, W800, W900, W1000mm
- L1500, L1600, L1800, L2000mm



Oslo Tri-Table

- Tasmanian Ash Solid Wood Base
- H720mm • 1600 x 1600 x 1600mm
- 1800 x 1800 x 1800mm 2100 x 2100 x 2100mm



Oslo Cabinet

- Tasmanian Ash Solid Wood Base
- H720mm W450mm
- L1500, L1800mm



Oslo Touchdown 2-Pod

- H720mm
- W1500mm
- L2300mm



H720mm

W1500mm

• L3800mm

Oslo Bench Seat

- · Tasmanian Ash Solid Wood Base H480mm
- W350mm
- L1200mm



Oslo Touchdown 4-Pod • Tasmanian Ash Solid Wood Base

Oslo Stool Seat

- Tasmanian Ash Solid Wood Base
 - H480mm • D350mm

Boost Flip Table System





Boost Flip Table (Rectangle / With Connectors)

- W750mm / W900mm
- L1200, L1500, L1800mm



Boost Flip Table (Rectangle / With Connectors and Power Box)

- H745mm
- W750mm / W900mm
- L1200, L1500, L1800mm





Boost Flip Table (Trapezoid / With Connectors)


- W900mm

Layout Options






Classic Table System





Modella II Table System





- Modella II Trapezium Table • H720mm
- W800mm
- L1200, L1500, L1800mm



- Modella II Leaner (Angled Leg)
- W800mm / W900mm
- L1500, L1800, L2000, L2400mm



- Modella II Round Table 3 Leg
- D800, D900, D1000, D1200mm



- Modella II Narrow Leaner
- H1050mm
- W600mm
- L1800, L2000, L2400mm




- Modella II Mobile Leaner (Angled Leg)
- W800mm / W900mm
- L1500, L1800, L2000, L2400mm



- Modella II Seated Table (Angled Leg)
- H720mmW750mm / W900mm
- L1500, L1800mm

Connect 70 Fin - Zone Divider System

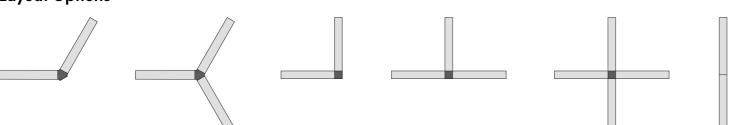


Features / Options


- Standard height H1500mm / H1890mm
- Standard widths W900, W1200, W1500mm
- Corner poles and end caps as required
- Powder coated alluminium
- Fins in 25mm Melteca or
- Freestanding feet as required



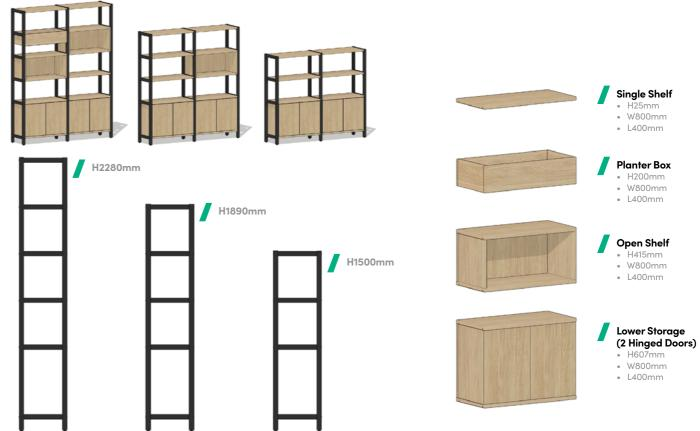
Layout Options




Grid 40 - Modular Storage and Zone Divider



Configure your own architectural feature storage, planter wall or workspace zone divider using standard frame and storage components.



Edge Booth System

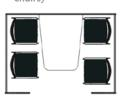


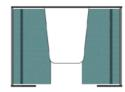
Features / Options

- Fabric covered walls 1400H
- Special invisible connectors
- Integrated desks have built in cable trays
- Designed to integrate with CMS and Elsafe softwiring Back to back booth table set at 650H to work with standard soft seating

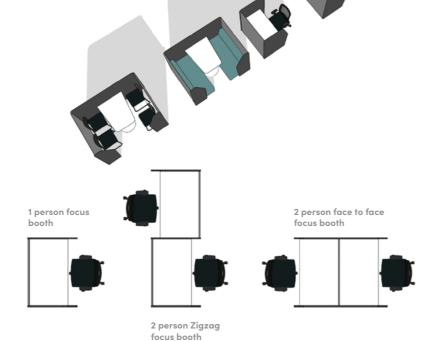
Layout Options

4 person booth with table (separate






booth with table (Seattle bench seats)



Mobile Whiteboard System




Features / Options

- Writable laminate double sided whiteboard to top
- Stationary shelf with front upstand lip
- Heavy duty locking castors
- Optional fabric pinboard on one side in place of whiteboard
- H1912 x L1220 x W400mm








Mascot Storage Options

Other Storage Options





Mascot Personal Storage Unit (Drawers / Open)

- W450mm L800mm



- Mascot Planter Storage Unit (4 Hinged Doors)
- W1600mm / W1800mm
- L450mm



- Mascot Caddy (Drawers / Open)
- L450mm
- W900mm



Mascot Personal Storage Unit (Drawers / Tambour)

Mascot Planter Storage

W900mm / W1200mm

Unit (Tambour)

L450mm

Mascot Caddy

W900mm

L450mm

(Drawers / Tambour)

- W450mm
- L800mm



Mascot Personal Storage Unit (Pull-out With Shelving)

- W450mm L800mm



Mascot Personal Storage Unit (2 Hinged Doors)

- W450mm / W1200mm
- L800mm



Mascot Planter Storage Mascot Tambour Storage

Unit (Tambour)

- W1600mm / W1800mm
- L450mm



- H900, H1200, H1800mm
- W900, W1200, W1600, W1800mm
- L450mm



Mascot Leaner Storage Unit (Hinged Doors)

- W1800mm / W2400mm
- L1000mm



Mascot Locker Unit

- 2, 3, 4, 6, 8 Door options
- Optional mail slot
- Standard and combination lock options





Metalicon Spectrum Mobile Pedestal

9 Handle colour options

Metalicon Cube Mobile

Pedestal

W410mm

L500mm

- H575mm
- W410mm
- L500mm







- W300mm
- L500mm



Monitor Arms





Metalicon Kardo Monitor Arm (Single)

- Capacity up to 12.5 kg and 27" monitor
- VESA mounting 75 x 75mm / 100 x 100mm



Metalicon Kardo Monitor Arm (Double)

- Capacity up to 2 x 10kg and 27" monitors
- VESA mounting 75 x 75mm / 100 x 100mm



Metalicon Kardo Monitor Arm (Independent Double)

- Capacity up to 2 x 10kg and 27" monitors
- VESA mounting 75 x 75mm / 100 x 100mm



Metalicon Kardo Monitor Laptop Arm

- Capacity up to 10kg and 27" monitor, plus a laptop
- VESA mounting 75 x 75mm / 100 x 100mm

Accessories





Table Edge Options



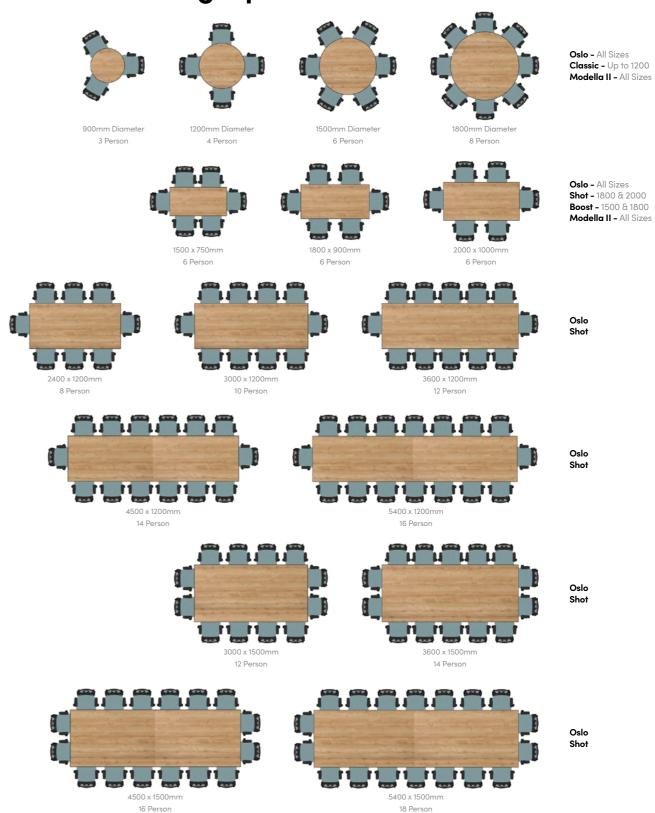




Tekton Multilex Birch Clear lacquered / Creates a plywood edge appearance

2mm Solid Timber Edging Clear lacquered / To match veneer or upgrade melamine

Table Size Seating Options



Accent

18 Person

Accent Environmental Statement

Accent strive to be a leader in environmental sustainability and believe that a successful future for our business and the customers we serve depends on the sustainability of the environment, communities and economies in which we operate.

As a responsible company we bear a responsibility to consider the impacts of our actions and how they affect the environment both in terms of our own operations, and indirectly through our purchasing decisions, the products and services we offer to our customers and the business opportunities we pursue.

We are committed to minimizing the impact of our operations on the environment and to demonstrating leadership by integrating environmental considerations into all our business practices.

Our design philosophy includes re purposing existing system components everywhere possible in new designs. This prevents waste from obsoletion and also means that many product elements can be re used if products are returned.

Recent initiatives:

- The primary cleaning solvent that was being used at Accent has now been replaced with a natural citrus based product which is better for the environment and better for the health of our workers
- We are currently working with our suppliers to replace any non recyclable packaging with recyclable and or compostable packaging
- Improving optimising and batching jobs together, to prevent board and fabric waste going to landfill.
- Carpooling for travel to and from work, and working from home where possible, to reduce vehicle related emissions

Our Certified Buy NZ Made Products and Ranges

A wide range of our products are certified 'Buy NZ Made'.

buynz.org.nz/accent

By designing, sourcing and manufacturing products in New Zealand we can:

- Eliminate stockouts
- Reliably offer fast and flexible delivery timeframes
- Customize products to suit the unique needs of your customers
- Reduce carbon footprint
- And keep great Kiwis employed!

Accent Environmentally Concious Supply

Accent is committed to engaging key suppliers who have the highest quality and environmental qualifications

We only use NZ manufacturers of board for Accent Desk & Table Tops, Mascot Storage & Lockers, Oslo Range.

Main Suppliers:

Laminex NZ: EO MDF, FSC, ISO14001, ISO9001, ECNZ









NZ Panels: Low VOC, FSC, ECNZ





Our Switch Electric & Fixed and Duo II Electric bases are Manufactured in a GB/T 19001=2012/ISO 9001:2015 accredited facility.

Both ranges have been assessed as compliant with BIFMA standard ANSI/BIFMA X5.5-





The aluminium used in our Modella II Table & Leaner bases, Grid 40 & Screen Brackets is NZ manufactured Aluminium extrusion from INEX—100% Recyclable.

INEX is the only extrusion plant in Australasia to recycle its scrap directly with an aluminium smelter, in this case NZAS.

Accent 10 Year Warranty

Accent warrants its products are free from defects in materials and workmanship for a period of 10 years from date of delivery. During the applicable warranty period, Accent will repair or replace (at its discretion) any product, part or component covered by this warranty which fails under normal use as a result of a defect in material or workmanship with a comparable product (at its discretion). All warranty claims must be communicated directly to Accent.

This warranty only extends to the original purchasers, products must be located in original delivery location. If products have been relocated these works must have been carried out by an Accent approved installer. Any misuse, abuse or modification to the original product voids the warranty

EXCLUSIONS

- Any damage arising from water, heat and or direct sunlight
- Improper transportation and installation after original installation
- Claims for any other associated cost from the user
- Natural variations in wood grain or the presence of character marks
- Changes in surface finishes due to aging or exposure to lights
- Failure resulting from normal wear and tear
- Matching of colours, grains or textures of natural products
- The colourfastness or the matching of colours of textiles, including an exact match to cuttings, samples or swatchcards
- Damage, marking or staining of veneer surfaces due to contact with rubber or similar compounds, damage from sharp objects or prolonged exposure to direct sunlight
- Damage caused from improper storage
- Metalicon branded products (these have a 5 year manufacturers warranty)

Feature Icons - Key



White, Black and Silver Frame Options



Configurable



White and Black Frame Options



Assembly Required



White and Silver Frame Options



No Assembly Required



Height Adjustable



10 Year Warranty



Fixed Height



5 Year Warranty



Recyclable



NZ Made Desk/Table Top



Recylable Frame



Certified 100% Nz Made



accentworkspaces.co.nz